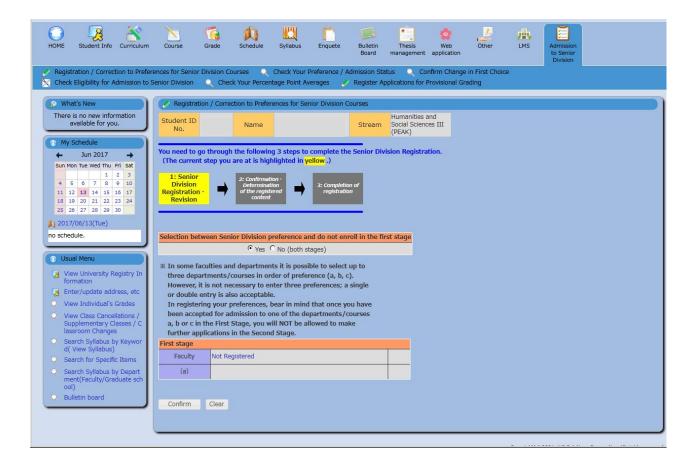
Registering your Preference for Senior Division Admissions

PEAK students must register the preference for the Senior Division admissions through UTAS during the following registration period even though the course of matriculation has already been set at the time of enrollment.

Registration period:

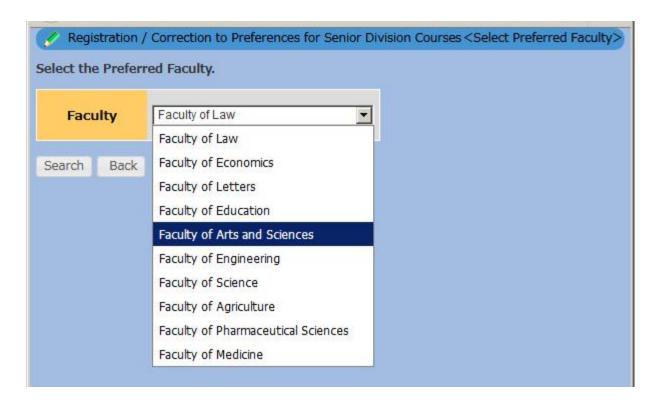
June 23 (Mon) 10:00 a.m. \sim June 26 (Thu) 4:50 p.m. (JST)

- Registration/Correction to Preferences for Senior Division Courses
 Log into UTAS > Click "[Admission to Senior Division]" on the menu to select
 Click "[Registration / Correction to Preferences for Senior Division Courses]"
 - (1) Select "[Yes] (preference)" or "[No] (non-preference)".
 - * "[Yes] (preference)" is the default option.



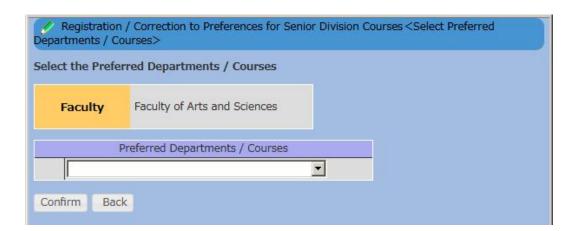
(2) Select the Faculty

→ Select "Faculty of Arts and Sciences"



After selecting your preferred faculty, please click "[Search]".

The faculty you selected will appear on "[Registration/Correction to Preferences for Senior Division Courses] <Select Preferred Departments/Courses>" screen.

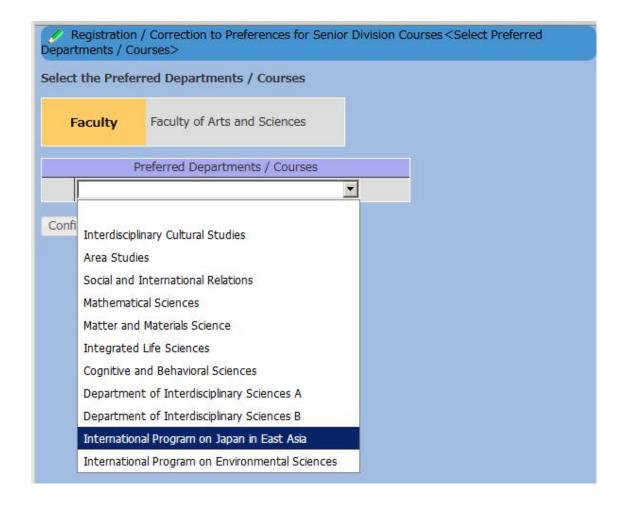


(3) Select Preferred Departments/Courses

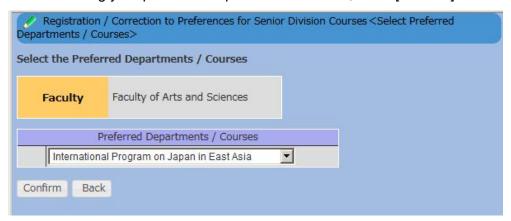
→Select as follows

HS III (PEAK): "International Program on Japan in East Asia"

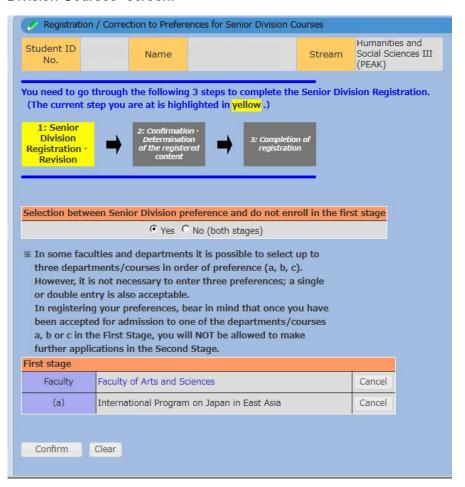
NS II (PEAK): "International Program on Environmental Sciences"



(4) After selecting your preferred Departments/Courses, click "[Confirm]."



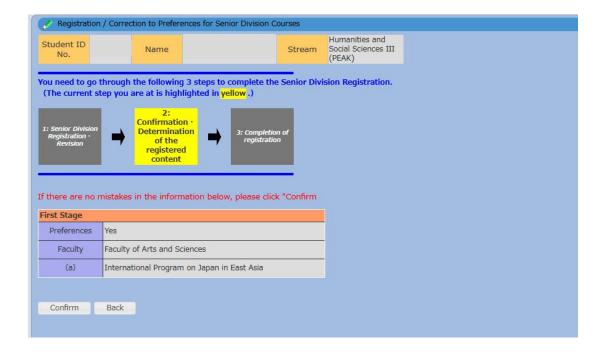
The department/course you select will appear on "Registration/Correction to Preferences for Senior Division Courses" screen.



2. Confirmation of Registration/Correction to Preferences for Senior Division Courses

If the registration details are correct, please click "[Confirm]."

If there is incomplete information, please click "[Back]" and "[Cancel]" next to preferred faculty to delete all faculty and departments/courses or click "[Cancel]" beside options (a) to delete individual departments/courses. To make changes, you will need to re-register and confirm again after the cancellation of your original selections.



Completion of registration screen will be displayed.





3. Check Your Preference/ Admission Status

Click "[Admission to Senior Division]" > "[Check Your Preference / Admission Status]" on the menu to select.

| tudent ID No. | | | | | |
|------------------------------------|-----------------------|-----------------|-----------------------------|-------------------|---------------------|
| Name | | | | | |
| lame (Romaji) | | | | | |
| Class H | HS3 Class 21 (PEAK) | | Enrolment Status | Enrolled student | |
| The department/ | course' | you have been a | admitted to is disp | olayed in green. | |
| Stage | | | | Department / Cour | se |
| First Stage Preferences | | Yes | | | |
| First Stage | (a) International Pro | | ogram on Japan in East Asia | | |
| econd Stage Prefe | erences | Not for Stage 2 | | | |
| Second stage | | Faculty | | | Department / Course |
| | 1 | | | | |
| | 2 | | | | |
| | 3 | | | | |
| | 4 | | | | |
| | 5 | | | | |
| Third Stage Prefer | rences | | | | |
| Third Stage / First Preference | (a) | | | | |
| | (b) | | | | |
| | (c) | | | | |
| Third Stage / Second Preference | (a) | | | | |
| | (b) | | | | |
| | (c) | | | | |
| Third Stage / Third Preference | (a) | | | | |
| | (b) | | | | |
| | (c) | | | | |
| Admission Status | lot Sele | ected Aff | iliation | | |
| Create PDF | | | | | |